

AIR COOLED MULTIFUNCTION MODULAR UNITS FOR 4-PIPE SYSTEMS FOR OUTDOOR INSTALLATION

WITH SCROLL COMPRESSORS AND AXIAL FANS

Cooling capacity from 72 kW / Heating capacity from 101 kW







## VERSIONS

GPE Kp - Multifunction unit

EVEREST 290 - GPE Kp series air/water polyvalent unit for modular installation. It is particularly suitable for residential, commercial, and industrial applications that require the simultaneous production of hot water at high temperatures and chilled water, at the highest efficiency levels possible.

This unit is specifically designed to reach optimal efficiency levels in heating mode, being able to operate down to outdoor air temperatures of -20°C and ensuring hot water production up to 65°C.

The unit design minimizes overall dimensions while ensuring high cooling performance. This is achieved through the use of innovative and high-quality components.

Scroll compressors are optimized for high compression ratios. They are used in tandem configuration in conjunction with electronic control of the airflow rate on the source side. This enables the achievement of high seasonal efficiency ratings.

The refrigerant used is Propane, a non-toxic hydrocarbon, even at high concentrations, with almost a null ozone depletion potential, negligible global warming potential and thermodynamic properties which allow to reach high efficiency values.

All the units are completely factory assembled, tested and supplied with refrigerant non-freezing oil charge; so, once on installation site, they only need to be positioned and connected to the hydraulic and power supply lines.

Units CE certified in compliance with the European regulation 813/2013, average conditions, low temperature, fixed



### MAIN COMPONENTS

### FRAME

The structure, strong and compact, is made of a base and frame in high-thickness galvanized steel elements assembled with stainless steel rivets. All galvanized steel parts placed externally are protected on the surface level with an oven powder coating system in RAL 7035 colour. The basement is designed in order to allow the unit to be forked and handled by standard lifting devices. The refrigerant circuit (except for the source side exchanger) is hermetically sealed from the rest of the unit. Internally, it also contains a refrigerant leakage sensor. In case of severe sensor alarm, the power supplied to all equipment is interrupted, except for the ATEX extraction fans, which activate in order to remove the potentially explosive atmosphere from the cabinet.

### COMPRESSOR

The compressors, specially designed to operate with R290, are Scroll type with orbiting spirals, optimized for heat pump operating mode and high compression ratios. They are installed in tandem configuration, mounted on rubber dampers, and equipped with direct-start engines cooled by the suctioned refrigerant gas. They are also fitted with built-in thermistor protection with manual reset, which safeguards them from overloads. The crankcase oil sump, PAG type, is equipped with a heating resistor. The compressors terminal block has an IP54 protection rating. Activation and deactivation of the compressors are controlled by the on-board microprocessor, which regulates the thermo-cooling power delivered.

### HEAT EXCHANGER

The heat exchanger is stainless steel "single-circuit" plate type, thermally insulated by a flexible closed-cell insulating mat of high thickness and UV-resistant. The heat exchanger is also equipped with a safety flow switch on the water flow side that does not allow the unit to operate if there is a lack of water in the heat exchanger.

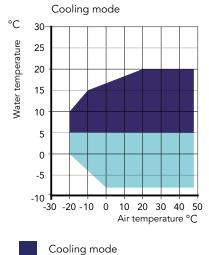
#### COILS

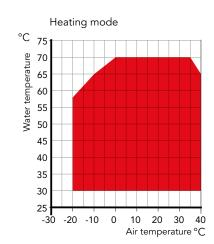
The coils are made with micro-finned copper pipes arranged in staggered rows and mechanically expanded inside an aluminium-finned pack with hydrophilic treatment. The fin shape ensures maximum heat exchange efficiency. The innovative mini-channel technology, besides guaranteeing maximum performance in terms of heat exchange, allows the refrigerant charge to be at the minimum necessary values for the correct operation of the unit. The maximum operating pressure on the refrigerant side of the heat exchange coils corresponds to 31 bar (relative).

### FANS

Axial fans, with external rotor directly coupled to a threephase electronically commutated motor (EC) they have the

### **OPERATING RANGE**





possibility of a continuous regulation of the speed by means of a 0-10V signal completely managed by the microprocessor. Aluminum blades with wings profile are suitably designed to avoid any turbulence in the air detachment zone, granting in this way the max efficiency with the minimum noise level. The fan is equipped with galvanized steel protection grid painted after the construction. Thanks to a more accurate adjustment of air flow, they allow operation of the unit with external temperature down to -20 °C.

### **COOLING CIRCUIT**

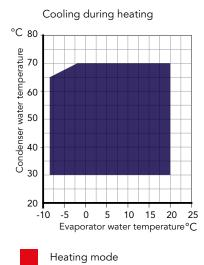
The cooling circuit includes a 4-way cycle reversing valve, liquid receiver and liquid/gas separator. It is provided with electronic thermostatic expansion valves operating in parallel (to allow the unit to work constantly along the entire working range). The circuit also includes a liquid passage and humidity indicator, filter drier, safety valve, high-pressure switches with manual and automatic reset, and service valve for the addition of the refrigerant and anti-freeze probe.

#### HYDRAULIC CIRCUIT

The hydraulic circuit consists of a 2-pole centrifugal electric pump. It allows water to circulate inside the unit, while a check valve prevents the recirculation in case of a switched-off pump and unit combined with others running on the same water circuit. The water pipes inside the unit and the Victaulic joints are factory insulated with thermally insulating material of proper thickness.

### **ELECTRICAL BOARD**

The electrical board is designed in accordance with the European standards 61439-1 EN 60204. Its structure is watertight and it contains all the components of the control system, those required for starting the unit, and the thermal protection of the electric motors, connected and factory-tested. It houses all the power and control components: the microprocessor electronic board, with keyboard and display for the visualization of the various functions, main disconnecting switch for the door lock, and isolation transformer for the auxiliary circuit supply. It also contains circuit breakers, fuses, and contactors for the compressor and fan motors, the terminals for the cumulative alarms and remote ON/OFF, the terminal board of the spring-type control circuits, and the possibility of connection to BMS management systems. In case of a lack of ventilation in the compressor compartment, the unit blocks all the electrical drives.





# ACCESSORIES

Referent leak detector Axial fans with electronically commutated motor Anti-corrosive electro coating protection of condensing coils High pressure double safety valve Victaulic insulation on pump side RS 485 Serial interface TCP/IP Protocol serial interface Water collector kit without insulation Water collector insulation kit Gateway board kit up to 5 modules Gateway board kit from 6 to 10 modules Gateway board kit up to 5 modules provided with hiweb Gateway board kit up to 5 modules provided with hiweb Gateway board kit from 6 to 10 modules provided with hiweb Gateway board kit from 6 to 10 modules provided with hiweb Gateway kit for single module complete with Wi-Fi router Gateway kit for single module complete with Wi-Fi router Gateway kit for single module complete with Wi-Fi router Gateway kit up to 5 units complete with Wi-Fi router Gateway kit up to 5 units complete with Wi-Fi router Gateway kit up to 5 units complete with Wi-Fi router Gateway kit up to 5 units complete with Wi-Fi router Gateway kit up to 5 units complete with Wi-Fi router Gateway kit up to 5 units complete with Wi-Fi router Gateway kit up to 5 units complete with Wi-Fi router Gateway kit up to 5 units complete with Wi-Fi router Gateway kit up to 5 units complete with Wi-Fi router Display interface kit for refrigerant leak sensor - calibration free Power/junction board kit up to 5 modules	CI CFP DR EC ECP HRV2 I1 IH IWG	
Victaulic insulation on pump side RS 485 Serial interface TCP/IP Protocol serial interface Water collector kit without insulation Water collector insulation kit Gateway board kit up to 5 modules Gateway board kit from 6 to 10 modules Gateway board kit up to 5 modules provided with Hi-Web and Wi-Fi router Gateway board kit up to 5 modules provided with hiweb Gateway board kit from 6 to 10 modules provided with hiweb Gateway board kit from 6 to 10 modules provided with hiweb Gateway board kit from 6 to 10 modules provided with hiweb Gateway kit for single module complete with Wi-Fi router Gateway kit up to 5 units complete with Wi-Fi router Gateway kit up to 5 units complete with Wi-Fi router Display interface kit for refrigerant leak sensor - calibration free Power/junction board kit up to 5 modules	DR EC ECP HRV2 I1 IH	• • 0
Axial fans with electronically commutated motor Anti-corrosive electro coating protection of condensing coils High pressure double safety valve Victaulic insulation on pump side RS 485 Serial interface TCP/IP Protocol serial interface Water collector kit without insulation Water collector insulation kit Gateway board kit up to 5 modules Gateway board kit from 6 to 10 modules Gateway board kit up to 5 modules provided with hiweb Gateway board kit up to 5 modules provided with hiweb Gateway board kit from 6 to 10 modules provided with hiweb Gateway board kit from 6 to 10 modules provided with hiweb Gateway kit for single module complete with Wi-Fi router Gateway kit for single module complete with Wi-Fi router Gateway kit up to 5 units complete with Wi-Fi router Gateway kit up to 5 units complete with Wi-Fi router Gateway kit up to 5 units complete with Wi-Fi router Gateway kit up to 5 units complete with Wi-Fi router Power/junction board kit up to 5 modules	EC ECP HRV2 I1 IH	• 0 0
Anti-corrosive electro coating protection of condensing coils High pressure double safety valve Victaulic insulation on pump side RS 485 Serial interface TCP/IP Protocol serial interface Water collector kit without insulation Water collector insulation kit Gateway board kit up to 5 modules Gateway board kit from 6 to 10 modules Gateway board kit up to 5 modules provided with hiweb Gateway board kit up to 5 modules provided with hiweb Gateway board kit from 6 to 10 modules provided with hiweb Gateway board kit from 6 to 10 modules provided with hiweb Gateway board kit from 6 to 10 modules provided with hiweb Gateway kit for single module complete with Wi-Fi router Gateway kit for single module complete with Wi-Fi router Gateway kit up to 5 units complete with Wi-Fi router Gateway kit up to 5 units complete with Wi-Fi router Display interface kit for refrigerant leak sensor - calibration free Power/junction board kit up to 5 modules	ECP HRV2 I1 IH	0
High pressure double safety valve Victaulic insulation on pump side RS 485 Serial interface TCP/IP Protocol serial interface Water collector kit without insulation Water collector insulation kit Gateway board kit up to 5 modules Gateway board kit from 6 to 10 modules Gateway board kit up to 5 modules provided with Hi-Web and Wi-Fi router Gateway board kit up to 5 modules provided with hiweb Gateway board kit from 6 to 10 modules provided with hiweb Gateway board kit from 6 to 10 modules provided with hiweb Gateway board kit from 6 to 10 modules provided with hiweb Gateway kit for single module complete with Wi-Fi router Gateway kit up to 5 units complete with Wi-Fi router Gateway kit up to 5 units complete with Wi-Fi router Display interface kit for refrigerant leak sensor - calibration free Power/junction board kit up to 5 modules	HRV2 I1 IH	0
Water collector insulation kit Gateway board kit up to 5 modules Gateway board kit from 6 to 10 modules Gateway kit for single module complete with Hi-Web and Wi-Fi router Gateway board kit up to 5 modules provided with hiweb Gateway board kit from 6 to 10 modules provided with hiweb Gateway kit for single module complete with Wi-Fi router Gateway kit up to 5 units complete with Wi-Fi router Gateway kit up to 5 units complete with Wi-Fi router Display interface kit for refrigerant leak sensor - calibration free Power/junction board kit up to 5 modules	I1 IH	
RS 485 Serial interface TCP/IP Protocol serial interface Water collector kit without insulation Water collector insulation kit Gateway board kit up to 5 modules Gateway board kit from 6 to 10 modules Gateway board kit up to 5 modules provided with Hi-Web and Wi-Fi router Gateway board kit up to 5 modules provided with hiweb Gateway board kit from 6 to 10 modules provided with hiweb Gateway board kit from 6 to 10 modules provided with hiweb Gateway board kit from 6 to 10 modules provided with hiweb Gateway kit for single module complete with Wi-Fi router Gateway kit up to 5 units complete with Wi-Fi router Gateway kit up to 5 units complete with Wi-Fi router Display interface kit for refrigerant leak sensor - calibration free Power/junction board kit up to 5 modules	IH	
TCP/IP Protocol serial interface Water collector kit without insulation Water collector insulation kit Gateway board kit up to 5 modules Gateway board kit from 6 to 10 modules Gateway board kit up to 5 modules provided with Hi-Web and Wi-Fi router Gateway board kit up to 5 modules provided with hiweb Gateway board kit from 6 to 10 modules provided with hiweb Gateway board kit from 6 to 10 modules provided with hiweb Gateway board kit from 6 to 10 modules provided with hiweb Gateway kit for single module complete with Wi-Fi router Gateway kit up to 5 units complete with Wi-Fi router Gateway kit up to 5 units complete with Wi-Fi router Display interface kit for refrigerant leak sensor - calibration free Power/junction board kit up to 5 modules		•
Water collector kit without insulation Water collector insulation kit Gateway board kit up to 5 modules Gateway board kit from 6 to 10 modules Gateway kit for single module complete with Hi-Web and Wi-Fi router Gateway board kit up to 5 modules provided with hiweb Gateway board kit from 6 to 10 modules provided with hiweb Gateway board kit from 6 to 10 modules provided with hiweb Gateway kit for single module complete with Wi-Fi router Gateway kit up to 5 units complete with Wi-Fi router Gateway kit up to 5 units complete with Wi-Fi router Gateway kit up to 5 units complete with Wi-Fi router Display interface kit for refrigerant leak sensor - calibration free Power/junction board kit up to 5 modules	INA/C	0
Gateway kit for single module complete with Hi-Web and Wi-Fi router Gateway board kit up to 5 modules provided with hiweb Gateway board kit from 6 to 10 modules provided with hiweb Gateway kit for single module complete with Wi-Fi router Gateway kit up to 5 units complete with Wi-Fi router Gateway kit up to 5 units complete with Wi-Fi router Display interface kit for refrigerant leak sensor - calibration free Power/junction board kit up to 5 modules	IWG	0
Gateway board kit up to 5 modules Gateway board kit from 6 to 10 modules Gateway kit for single module complete with Hi-Web and Wi-Fi router Gateway board kit up to 5 modules provided with hiweb Gateway board kit from 6 to 10 modules provided with hiweb Gateway kit for single module complete with Wi-Fi router Gateway kit up to 5 units complete with Wi-Fi router Gateway kit up to 5 units complete with Wi-Fi router Display interface kit for refrigerant leak sensor - calibration free Power/junction board kit up to 5 modules	KCA	$\diamond$
Gateway board kit from 6 to 10 modules Gateway kit for single module complete with Hi-Web and Wi-Fi router Gateway board kit up to 5 modules provided with hiweb Gateway board kit from 6 to 10 modules provided with hiweb Gateway kit for single module complete with Wi-Fi router Gateway kit up to 5 units complete with Wi-Fi router Gateway kit up to 5 units complete with Wi-Fi router Display interface kit for refrigerant leak sensor - calibration free Power/junction board kit up to 5 modules	KCC	$\diamond$
Gateway board kit up to 5 modules provided with hiweb Gateway board kit from 6 to 10 modules provided with hiweb Gateway kit for single module complete with Wi-Fi router Gateway kit up to 5 units complete with Wi-Fi router Gateway kit up to 5 units complete with Wi-Fi router Display interface kit for refrigerant leak sensor - calibration free Power/junction board kit up to 5 modules	KG5	◊*
Gateway kit for single module complete with Wi-Fi router Gateway kit up to 5 units complete with Wi-Fi router Gateway kit up to 5 units complete with Wi-Fi router Display interface kit for refrigerant leak sensor - calibration free Power/junction board kit up to 5 modules	KG10	◊*
Gateway board kit from 6 to 10 modules provided with hiweb Gateway kit for single module complete with Wi-Fi router Gateway kit up to 5 units complete with Wi-Fi router Gateway kit up to 5 units complete with Wi-Fi router Display interface kit for refrigerant leak sensor - calibration free Power/junction board kit up to 5 modules	KGH1	$\diamond$
Gateway kit up to 5 units complete with Wi-Fi router Gateway kit up to 5 units complete with Wi-Fi router Display interface kit for refrigerant leak sensor - calibration free Power/junction board kit up to 5 modules	KGH5	$\diamond$
• • •	KGH10	$\diamond$
Gateway kit up to 5 units complete with Wi-Fi router Display interface kit for refrigerant leak sensor - calibration free Power/junction board kit up to 5 modules	KGR1	$\diamond$
Display interface kit for refrigerant leak sensor - calibration free Power/junction board kit up to 5 modules	KGR5	$\diamond$
Power/junction board kit up to 5 modules	KGR10	$\diamond$
	KLD	$\diamond$
Power/ junction board kit from 6 to 10 modules	KP5	$\diamond$
· · · · · · · · · · · · · · · · · · ·	KP10	$\diamond$
Kit tablet interface	KTA	$\diamond$
Victaulic cap + socket kit/weld	KTT	$\diamond$
Phase monitor	MF	•
Handling with lifting hooks	MG	0
Handling brackets for forklift	MM	٠
Pressure gauges	MT	0
Single pump	P1	
Single pump warm user side	P1C	٠
Single pump cold user side	P1F	٠
Rubber-type vibration dampers	PA	$\diamond$
Spring-type vibration dampers	PM	$\diamond$
Remote display	PQ	$\diamond$
Anti-freeze heater on evaporator	RA	0
Compressor overload relays	RL	•
Copper/Copper coil	RR	0
Electronic thermostatic valve	TE	•
Brine Version	VB	0

 $\bullet$  Standard, o Optional (on-board),  $\Diamond$  Optional (external kit),  $\ \ --$  Not available

\* Compulsory for modular system



# **TECHNICAL DATA**

Everest 290 - GPE 881 Kp		
Cooling <sup>(1)</sup>		
Cooling capacity (EN14511)	kW	72,1
Total input power (EN14511)	kW	26,6
Total nominal current	А	51,1
EER (EN14511)	-	2,71
Water flow	m³/h	12,3
Pressure drop	kPa	32,4
Circuits	n°	1
Compressors	n°	2
Heating (2)		
Heating capacity (EN14511)	kW	86,7
Total input power (EN14511)	kW	22,2
Total nominal current	А	44,6
COP (EN14511)	-	3,91
Nater flow	m³/h	15,0
Pressure drop	kPa	41,7
Cooling while heating <sup>(3)</sup>		
Cooling capacity (EN14511)	kW	79,5
Heating capacity (EN14511)	kW	101,0
Fotal input power	kW	21,5
Current consumption	А	45,4
TER (EN14511)	-	8,4
Water flow rate in heating mode	m³/h	15,0
Pressure drop in heating mode	kPa	41,7
Water flow rate in cooling mode	m³/h	12,3
Pressure drop in cooling mode	kPa	32.5
Refrigerant data R290		
Refrigerant charge	kg	6,1
Global warming potential (GWP)	· · · · · · · · · · · · · · · · · · ·	0,02
Equivalent CO <sub>2</sub> charge	kg	0,12
Axial fans (2)		
Number	n°	2
Total air flow	m³/h	34120
Total fan power input	kW	1,8
Total fan current	А	3,4
Weights		
Transport weight	kg	920
Operating weight	kg	935
Dimensions		
_ength	mm	2560
Depth	mm	1100
Height	mm	2450
Sound data		
Sound pressure level (4)	dB(A)	86,5
Sound power level (5)	dB(A)	54,6
Power supply		
/oltage/Phase/Frequency	V/ph/Hz	400/3/50
General electrical data		
Maximum input power	kW	44,0
Maximum input current	А	79,2
Inrush current	А	231,2

(1) Fluid: water - in/out temperature: 12/7°C - air 35°C.
(2) Fluid: water - in/out temperature: 30/35°C - air 7°C - UR.87%
(3) Cold user side: in temperature: 12°C - Nominal flow rate cooling- Hot user side: in temperature: 30°C - Nominal flow rate heating.

(4) Sound power level in accordance with ISO 3744. (In heating mode at conditions specified in point 2).(5) Sound pressure level at 10 mt from the unit in free field conditions in accordance with ISO 3744.

